# **Screw Compressors**

below 37 kW









People.
Passion.
Performance.



## People. Passion. Performance.



## **Table of contents**

**Products overview** 

4-5

Belt driven technology

CPM series 3 - 40HP / 2,2 - 30kW



6-7

CPA series 7,5 - 20HP / 5,5 - 15kW



8-9

Gear driven technology

CPBg series 20 - 50HP / 15 - 37kW



10-11

**Direct driven technology** 

CPVSd series 10 - 50HP / 7,5 - 37kW & 30 - 50HP / 22 - 37kW






# About Chicago Pneumatic

Since 1901, the **Chicago Pneumatic** name has represented reliability and attention to customer needs, as a global manufacturer of power tools, air compressors, generators, light towers, and hydraulic equipment for professional and industrial applications. It represents products that are engineered for high performance. In addition to pioneering design, high-impact technology and durability, **Chicago Pneumatic** means **customer value**.

Our people start every single day with a passion to research, develop, manufacture and deliver new products that are meant to meet your needs not only today, but tomorrow as well.

All this has come together because we have consistently practiced our brand promise:

People. Passion. Performance.







## People. Passion. Performance.



For Chicago Pneumatic, it isn't just about products. We value our endusers' and distributors' **performance**, and do our ultimate best to make it **easy to work** with us while providing **reliable products with a passion**.

- Broad product portfolio of robust compressors & tools
- Decades of experience & innovation
- 100% committed distributor partnership

This is how we keep you productive at all times, meeting the needs of professionals in vehicle service, general industry and construction around the globe.

People. Passion. Performance.

## Define your needs, our broad

Going for our extensive offer of oil-injected screw compressors below 30kW, you choose for **reliable performance**, **thrustworthy technology** and **increased efficiency**. These ranges are also suitable for more demanding applications and can be deployed in harsch working conditions.



#### **User benefits**

- Easy and user-friendly operation
- Robust design, ready to operate in hard working conditions
- Fast and easy maintenance, all consumables are easy to reach and maintain
- Complete and compact solution including air reicever and dryer
- Quiet operation allowing installation close to the workplace

#### **ES4000 Conncect**



#### Features:

- Easy-to-use display
- · Connectivity for remote monitoring and control

Silent: 61-71 dB(A)

0, 200, 270, 500 L

240 - 4332 I/min

8 - 13 bar

99 - 619 kg

3-40 hp / 2,2-30 kW

- DSS advanced energy savings
- Real-time warnings and shutdown alarms
- Service status, history and notifications
  - Leakage detection
- Easy pressure band settings via the ICONS app
- Over-the-air software updates



## ICONS

## The ICONS plan: all your compressor information direct to any device you want

Urgent servicing or an immediate intervention? With an ICONS plan, alerts are delivered from your controller straight to your computer, tablet or smartphone. Reduce the risk of downtime and other costs with a swift reaction to alerts.



## offer does the rest

On top of that, these units are **compact, easy to service** and **quiet**, and thus suitable to install in or close to the workshop (f.e. service garage or small assembly line).

## CPA – CPBg



Noise level	Silent: 62-71 dB(A)
Vessel size	0, 270 or 500 L*
FAD	702-6167 l/min
Power	7,5-50hp 5,5-37 kW
Pressure	7,5-13 bar
Weight	241-710 kg

<sup>\*</sup> Tank-mounted versions available up to 30HP

#### **User benefits**

- In-house designed air end suitable for continuous duty and very hard working conditions.
- Long lasting belts and reliable belt tensioning system for excellent performance (CPA)
- High efficient gear transmission for low cost maintenance and reliable operation (CPBg)
- Good positioning of service items for easy servicing
- Save space and installation costs with tank-mounted installations with dryer
- Increased operating comfort through reduced noise levels

#### **CPVSd**



Noise level	Silent: 69-77 dB(A)
Vessel size	0, 270 or 500 L*
FAD	300-6000 l/min
Power	10-50hp 7,5-37 kW
Pressure	6 5,5 - 12,5 bar

Weight 280-925 kg

#### **User benefits**

- Inverter technology perfectly matching the air flow with the air demand saving energy costs up to 30%
- Highly efficient element ensures low energy consumption and long term performance
- Highly efficient belt transmission reducing energy consumption
- Direct driven transmission for further energy saving (CPVSd)
- Protects your air network against rust and corrosion thanks to integrated solutions (dryer, air filter,...)
- User-friendly controller for full control



### **CPM Series** 3 – 40HP / 2,2 – 30kW









Easy to use, efficient and reliable, the CPM Series meets the compressed air demands of tire shops, paint shops, car dealers, maintenance shops, etc. Easy to use and quiet by design, the CPM can be installed almost anywhere in the workshop, without disturbing your working environment. Base mounted or tank mounted, with or without dryer, the CPM is a complete solution for your business.



**CPM 25 500L D** 



Total reliability

The complete unit is designed to operate at ambiemt temperatures up to 46° C / 115° F.



Efficient cooling

An oversized ventilation ensures low internal temperatures, making your compressor more live better and longer.



Built to last

Patented rotary screw element alows you to work on continuous duty and very hard working conditions.



Cost effectient maintenance

All the main components are easily acessible, ensuring fast and simple maintenance.



remote contro

ES4000 connect Controller makes operation very simple with warning and service alarms.









#### Complete solution design

- Compact and complete solution with a very small footprint.
- Save space and money with tank-mounted installations with dryer and filter.
- The complete solution not only saves installattion costs, but also reduces the risk of air leakages in the compressor room.

Technical Table	<b>≢</b> * [l/min]			i i		**	М			
Туре	Type 8 bar 10 bar version version		13 bar version	HP kW		dB(A)	L x W x H (mm)			
Base mounted										
CPM 3	366	294	na	3	2,2	61	620 x 630 x 950			
CPM 4	474	366	na	4	3	61	620 x 630 x 950			
CPM 5,5	600	516	na	5,5	4	62	620 x 630 x 950			
CPM 7,5	888	780	na	7,5	5,5	66	620 x 630 x 950			
CPM 9	1062	984	na	10	7,5	68	620 x 695 x 950			
CPM 3-9 is also available	installed on a 2	200L air vessel -	+ dryer , dimensi	ons: 1429 x (	612 x 1300					
CPM 10	1140	996	780	10	7,5	65	855 x 675 x 980			
CPM 15	1620	1416	1152	15	11	69	855 x 675 x 980			
CPM 20	1860	1680	1332	20	15	71	855 x 675 x 980			
CPM 10-20 is also availa	CPM 10-20 is also available installed on a 500L air vessel+ dryer , dimensions: 1945 x 720 x 1468									
CPM 21	2550	2310	1872	20	15	67	1180 x 833 x 1220			
CPM 25	3126	2700	2310	25	18,5	69	1180 x 833 x 1220			
CPM 30	3720	3216	2784	30	22	70	1180 x 833 x 1220			
CPM 40	4332	3906	3432	40	30	71	1180 x 833 x 1220			

CPM 21-40 is also available base mounted + dryer , dimensions: 1450 x 833 x 1220

CPM 21-30 is also available installed on a 500L air vessel, dimensions: 1904 x 833 x 1832

CPM 21-30 is also available installed on a 500L air vessel + dryer, dimensions:  $1904 \times 833 \times 1832$ 

For weights and part numbers, please contact your local customer center.

CPM 3-20 units are also available installed on a 270L air vessel

 $\hbox{All units are also available in 60 Hz, please contact your local sales representative for more information. } \\$ 

<sup>\*</sup> Unit performance measured according to ISO 1217, Annex C, latest edition

 $<sup>^{\</sup>star\star}$  Noise level measured according to ISO 2151:2004 using ISO 9614/2

### **CPA Series** 7,5 – 20HP / 5,5 – 15kW





Chicago Pneumatic introduced the CPA Series more than a decade ago. And in this period of time a strong reputation of quality and top performance was built. But, apart from this remarkable past, the design and philosophy have evolved to match new customer needs: a beautiful all-in-one, powerful and silent screw compressor. That's what the CPA Series is!

A seamless product in terms of user-friendliness, reliability and life duration, which makes this series, "the screw compressor" for tough and hard working conditions.



**CPA 20 - 500L** 



Low noise levels

Insulation foam, deflectors and antivibration pads assure low noise levels.



Easy and fast maintenance

Enabled by good positioning of service items: belts, oil and filters.



ES4000

A unique control unit, specially programmed for energy saving.



Built to last

Designed for continuous duty and very hard working conditions.



Small footprint

Compresses, stores and processes air using just 1,5 m<sup>2</sup>.











#### Innovative design concept

The CPA Series can be configured as an ultimate all-inone solution that includes:

- Air receiver 270 or 500L (available for units up to 30HP)
- Refrigerant dryer
- Automatic drain

Forget about complex and costly installations. Simply connect the power, connect the piping and press START!

Technical Table	<b>≢</b> [l/min]			Hip .		••	Ы
Туре	8 bar version	HP	kW	dB(A)	L x W x H (mm)		
			Base mo	ounted			Base Mounted (+ Dryer)
CPA 7,5	882	702	na	7,5	5,5	62	1065 x 665 x 1070 (1065 x 665 x 1070)
CPA 10	1242	1080	1080 828		7,5	63	1065 x 665 x 1070 (1065 x 665 x 1070)
CPA 15	1674 1506 1212		15	11	65	1065 x 665 x 1070 (1065 x 665 x 1070)	
CPA 20	2328	3 2106 1688		20	15	67	1065 x 665 x 1070 (1065 x 665 x 1070)

Tank Mounted models are available on 270 and 500L air vessels.

For weights and part numbers, please contact your local customer center.

All units are also available in 60 Hz, please contact your local sales representative for more information.

- \* Unit performance measured according to ISO 1217, Annex C, latest edition
- $^{\star\star}$  Noise level measured according to ISO 2151:2004 using ISO 9614/2

## CPBg Series 20 - 50HP / 15 - 37kW gear driven





## Strong, reliable, efficient.

With this range, Chicago Pneumatic sets a new standard in high efficiency, low noise level and outstanding reliability. These units come with a new element, a high performance gear box and premium efficiency motors.

Quiet and available with a dryer, water separator and filters, this machine can easily be installed in a compressor room or in the work place close to the air usage point.

The wide range of options allows you to easily customize your CPBg while its unique design satisfies your needs in terms of user-friendliness, reliability and lifetime duration. All in all, the ideal screw compressor for high energy efficiency and hard working conditions.



CPBg 40



Low noise levels

The new element and gearbox combined with the deep sound insulation result in a very low sound level



Easy and fast maintenance

Easy maintenance and very low pressure drop thanks to the new oil separation



ES4000

A unique control unit, specially programmed for energy saving. ES4000 advanced as an option.



Energy recovery

Recover up to 75% of the energy spent to produce compressed air improving your production efficiency



Air quality package

CPBg is available with dryer, water separator drain and post filter for improved quality air.







#### Gear drive for high efficiency

The CPBg series offers you outstanding efficiency and great reliability thanks to the new element combined with robust gearbox technology and premium efficiency motors (IE3).

Add a revised lay-out, a big oil separator and coolers to that and you have a compressor that will grant you total peace of mind.

Technical Table			H <del>a</del> ir		**	Ю				
Туре	7,5 bar version	8 bar version	10 bar version	13 bar version	HP kW		dB(A)	L x W x H (mm)		
		Bas		Base Mounted (+ Dryer)						
CPBg 20	2696	2536	2266	1946	20	15	67	1200 x 835 x 1220 (1350 x 835 x 1220)		
CPBg 25	3317	3144	2922	2279	25	18,5	68	1200 x 835 x 1220 (1350 x 835 x 1220)		
CPBg 29	3858	3741	3294	2790	30	22	69	1200 x 835 x 1220 (1350 x 835 x 1220)		
CPBg 34	4210	3987	3728	3263	40	26	71	1200 x 835 x 1220 (1350 x 835 x 1220)		
CPBg 20-34 is also available installed on a 500L air vessel, dimensions: 1940 x 835 x 1835 CPBg 20-34 is also available installed on a 500L air vessel + dryer, dimensions: 1940 x 835 x 1835										
CPBg 30	3867	3650	3317	2867	30	22	68	1320 x 830 x 1555 (1320 x 830 x 1555)		
CPBg 35	4517	4300	3933	3417	35	26	69	1320 x 830 x 1555 (1320 x 830 x 1555)		
CPBg 40	5467	5000	4583	4000	40	30	70	1320 x 830 x 1555 (1810 x 830 x 1555)		
CPBg 50	6167	5650	5067	4583	50	37	71	1320 x 830 x 1555 (1810 x 830 x 1555		
CPBg 30 available only 400 V 50 Hz IEC-CE										

For weights and part numbers, please contact your local customer center.


All units are also available in 60 Hz, please contact your local sales representative for more information.

<sup>\*</sup> Unit performance measured according to ISO 1217, Annex C, latest edition

 $<sup>^{\</sup>star\star}$  Noise level measured according to ISO 2151:2004 using ISO 9614/2

## **CPVSd Series** 10 – 50HP / 7.5 – 37kW direct driven





# Optimize your energy consumption

Introducing direct driven transmission in its variable speed range of compressors, Chicago Pneumatic sets a new mile stone in compressed air. The new design, fully dedicated to variable speed applications, grants a maximum of energy saving, very high flexibility, and very low ownership costs.

Thanks to the air receiver (available up to 35 hp), the integrated dryer and the quality air devices available, you can complete your installation in a very compact and cost competitive way.

A wide range of options make these machines easy to customize and tailored to meet each customer's needs.



CPVSd 25Hp - 500 L + Dryer



Low noise levels

Both the new elements (direct coupled) combined with the deep sound insulation results in a very low sound level



Easy and fast maintenance

Fast and easy serviceability, all the service components placed close to front panel



ES4000

A unique control unit, specially programmed for energy saving. ES4000 advanced as option



Energy saving

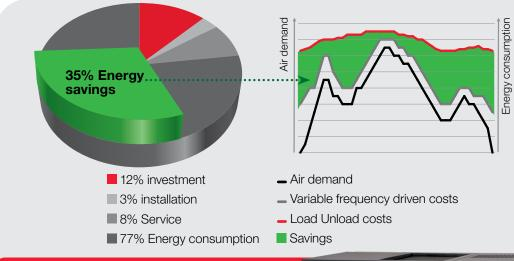
The new generation of elements combined with the new converters and the highly efficient transmissions result in high flexibility and efficiency



Quality air package

CPVSd is available with dryer, water separator drain and post filter for improved quality air.





#### **Direct drive for outstanding efficiency**

The direct driven transmission combined with the high frequency motor result in a very wide turn down and very low specific energy requirement at each speed. The new generation of air ends with very strict tolerances grant outstanding volumetric efficiency resulting in a very low energy consumption.



Technical Table	<b>=</b> *	I/min	HP kW		0	**	Ю	
Туре	min @7bar	max @7bar			Bar	dB(A)	L x W x H (mm)	
		Base Mou	unted				Base Mounted (+ Dryer)	
CPVSd 10	272	1225	10	7.5	5.5-12.5	62	995 x 655 x 1045 (1415 x 655 x 1045)	
CPVSd 15	265	1823	15	11	5.5-12.5	64	995 x 655 x 1045 (1415 x 655 x 1045)	
CPVSd 20	258	2217	20	15	5.5-12.5	65	995 x 655 x 1045 (1415 x 655 x 1045)	
CPVSd 10-20 is also	available install	ed on a 270L o	or 500L air	vessel				
CPVSd 21	780	2911	20	15	5.5-12.5	68	1200 x 835 x 1220 (1350 x 835 x 1220)	
CPVSd 25	780	3505	25	18,5	5.5-12.5	70	1200 x 835 x 1220 (1350 x 835 x 1220)	
CPVSd 29	780	3920	30	22	5.5-12.5	71	1200 x 835 x 1220 (1350 x 835 x 1220)	
CPVSd 34	780	4158	40	26	5.5-12.5	72	1200 x 835 x 1220 (1350 x 835 x 1220)	
CPVSd 21-34 is also available installed on a 500L air vessel, dimensions: 1940 x 835 x 1835 CPVSd 21-34 is also available installed on a 500L air vessel + dryer, dimensions: 1940 x 835 x 1835								
CPVSd 30	767	4050	30	22	5.5-12.5	68	1320 x 830 x 1555 (1320 x 830 x 1555)	
CPVSd 35	767	4617	35	26	5.5-12.5	69	1320 x 830 x 1555 (1320 x 830 x 1555)	
CPVSd 40	1000	5450	40	30	5.5-12.5	70	1320 x 830 x 1555 (1810 x 830 x 1555)	
CPVSd 50	1067	6000	50	37	5.5-12.5	71	1320 x 830 x 1555 (1810 x 830 x 1555)	
CPVSd 30 available only 400 V 50 Hz IEC-CE								

For weights and part numbers, please contact your local customer center.

All units are also available in 60 Hz, please contact your local sales representative for more information.

<sup>\*</sup> Unit performance measured according to ISO 1217, Annex C, latest edition

 $<sup>^{\</sup>star\star}$  Noise level measured according to ISO 2151:2004 using ISO 9614/2



Since 1901 the Chicago Pneumatic name has represented reliability and attention to customer needs, with construction, maintenance and production tools and compressors designed for specific industrial applications. Today, Chicago Pneumatic has a global reach, with local distributors around the world.

Our people start every single day with a passion to research, develop, manufacture and deliver new products that are meant to meet your needs not only today, but tomorrow as well. To learn more, visit **www.cp.com**.

For more information, please contact your CP partner:					

Use only authorized parts. Any damage or malfunction caused by the use of unauthorized parts is not covered by Warranty or Product Liability.

